

# MARGINMANAGER

Your resource for understanding the margin management approach

Learn more at MarginManager.com

August 2016

### This Issue

_		- 2		_	- 2		
_	00		1100	Δ ډ		io	$\sim$
	-0		116				11

<b>n</b> -		_	_

Avoi	d	L	O	С	а	I	(/	4	n	d	(	Di	th	ie	r	)	
Bias																	2

### Margin Watch Reports

Pa	aes	6-12

Hog								6
Dairy .								7
Beef								8
Corn							1	10
Beans							•	11
Wheat							1	12

Dear Ag Industry Associate,

The markets have been mixed over the month of August with general weakness in grains and oilseeds contrasted against different price movements in livestock. Like the grains, cattle prices have moved to fresh contract lows although milk trade has been very volatile while the hog market tries to recover from extended losses over the summer. The latest installments of our Margin Watch reports go into greater detail on how these movements have affected the profitability of hog, dairy, beef and crop producers as we head into September.

As summer ends and harvest season begins, there has been a lot of focus on what likely will be massive corn and soybean crops. The Pro Farmer Crop Tour along with recent USDA projections and many private forecasts all seem to concur that the U.S. will achieve a record corn crop. Many corn buyers have also seen large crops in their local areas. As a result, they probably feel a sense of relief and no particular urgency to secure supply or protect price levels. Our feature article this month, "Avoid Local (and Other) Bias" discusses this common tendency. While supply will certainly be large, demand will also likely be robust and there are other factors to consider as well. Although the large corn supply and lower price levels are a welcome development for feed buyers, it is important not to grow complacent with the market.

Respectfully,

Chip Whalen

Chip Whalen is the managing editor of MarginManager and the vice president of education and research for CIH. He teaches classes on margin management throughout the country and can be reached at cwhalen@cihedging.com.

### **Upcoming Education Events**

Margin Management for Lenders Chicago

Oct 19-20, 2016

Commodity Price Management Chicago

Nov 2-3, 2016



### **Avoid Local (and Other) Bias**

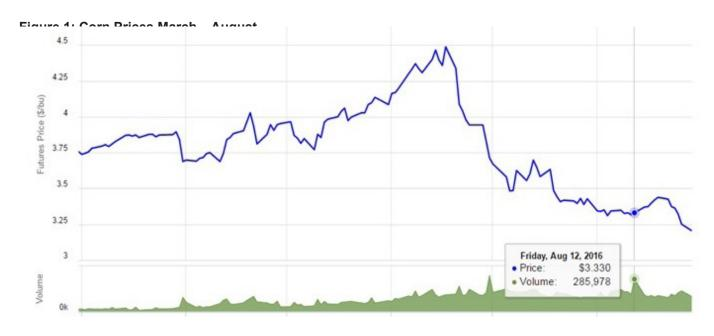
## Like many farmers, you may see signs all around you that corn supply is robust and prices will stay low.

Strong weekly crop condition ratings and a lack of significant weather issues this summer have been pushing prices lower since mid-June. And the most recent USDA crop report estimated both corn production and yield at record levels – not only well above pre-report industry expectations but also a sharp increase from the previous forecast – which sent prices down even further. What's more,



you likely pass fields of healthy corn every day. But the signs that you see aren't the only ones that matter.

All other things being equal, the larger U.S. supply should keep pressure on prices heading into the new crop year. But all things aren't equal. And U.S. supply isn't the only factor that contributes to corn prices. In fact, as shown in figure 1, corn prices initially rose after the release of the August USDA report, before continuing lower. While it's impossible to know whether that change represents a turning point or a temporary blip, it underscores the fact that other factors may be pulling prices in a different direction.





### Keep an Eye on Growing Global Demand

While you may see clear evidence of strong U.S. supply, remember to consider the demand side of the equation, as well as influences from outside the country. Along with adjustments to yield and production estimates, USDA's August report also included increases in demand projections. As shown in figure 2, total domestic corn use has risen fairly steadily over the past 30 years, as a growing ethanol industry has made up an increasingly larger portion of demand. Although ethanol demand has been leveling off, estimates for domestic feed and residual usage were raised 475 million bushels, or 9.1%, over last year, leading to an increase in the 2016 estimate for total domestic use by 4.7% over 2015.

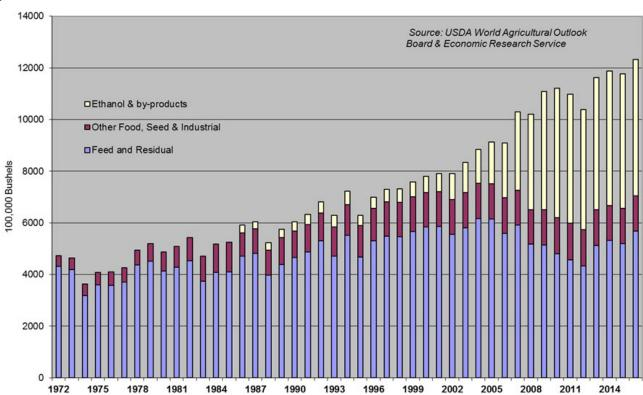


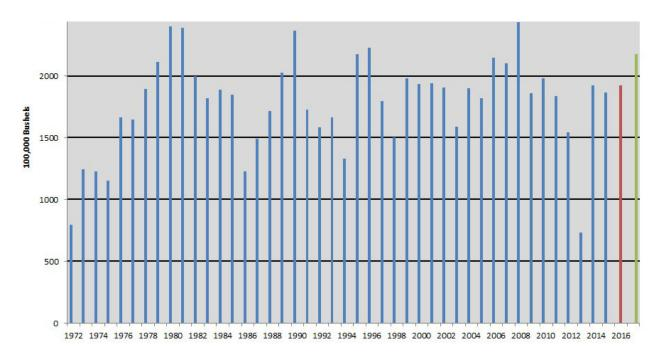
Figure 2: Total Domestic Corn Use

Total domestic corn use has risen fairly steadily over the past 30 years as a growing ethanol industry has made up a larger portion of demand.

While domestic corn use accounts for about 85% of total demand, U.S. corn has become increasingly competitive on the world market due to recent crop losses in Brazil and large new-crop outstanding sales. As shown in figure 3, USDA increased the new-crop export estimate by 125 million bushels over last month and by 250 million bushels, or 13%, over the 2015-16 crop year.



Figure 3: Annual U.S. Corn Export Shipments



2017 corn exports are expected to be the highest since 2007-2008.

### Take the Long View

No one can predict where corn prices will go, but history can serve as a guide. Currently, corn futures are in the second percentile of the past 10 years, as shown in figure 4. That means price levels have been lower only about two percent of the time during that time period. Even when compared against prices for the past 15 years, which includes marketing seasons before ethanol production was a significant factor in demand, today's futures price level is still well below average.

Figure 4: Historical Percentiles for Dec 16 Corn Futures Prices



Dec 2016 corn futures are extremely low by historical standards, trading in the 34th percentile for the past 15 years – and below the third percentile for the past one-, three-, five- and 10-year periods.



### **Consider all Your Options**

Given the possibility that corn prices may rise, one solution would be to commit to fixed purchases at current price levels by using futures contracts. While that would lock in a relatively low cost for your corn inputs, if prices fall, you would miss out on the opportunity to get an even lower price. If you'd like to take advantage of today's low prices, while also leaving open the possibility of benefitting from further declines, you may want to consider option strategies. By purchasing a call option, you secure the right – but not the obligation – to buy corn at a given price. In other words, you commit to a maximum price, but not a minimum. In this way, options represent a tool for adding valuable flexibility to your risk management plan.

If options were free, the decision about what to do would be straightforward. But the right strategy for your situation will depend on a number of factors, including the cost of the options themselves. Because an option affords some degree of certainty, the greater the level of overall uncertainty in the market, the more valuable a given option will be. By quantifying the relative cost of options – how expensive they are compared to the benefit they offer – we can make an informed decision about whether an option strategy makes sense for your situation.

While the nominal cost of options will vary based on futures price levels and largely be a function of price changes in the underlying futures market, the relative cost of options reflects the level of uncertainty in the market. This measure displays seasonal tendencies; historically it tends to increase from mid-September to late November, perhaps as a result of increased uncertainty during the harvest season. By that measure, December corn options are trading at close to 10-year lows for this time of the year. That means they are effectively available for a discount. What's more, because options have value until the day they expire, you can further reduce your net sunk costs by making adjustments – buying or selling options – as the market moves. In that way, you can not only protect your corn price level, you can also leverage market volatility for incremental gains that improve your bottom line.

### Be Cautious, Not Complacent

Although this year's corn crop is likely to be large (and a welcome development for livestock producers and other buyers), it is important to not grow complacent with the market. Remember that the view around you won't last forever, and is just a piece of the whole corn market picture.

Options may help you add valuable flexibility to your risk management plan, allowing you to both protect yourself from price increases and take advantage of declines. But using options isn't a simple yes-no decision. You also need to consider how much of your exposure to hedge, when to act and when to sit tight. If you have questions about whether an option strategy can help you gain more control over your bottom line, please contact Commodity & Ingredient Hedging at 312.596.7755 or mail@cihedging.com.